



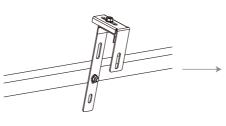
Features

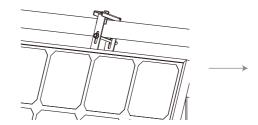
- 4 Adjustable angle
- Ē CE+TUV testing report
- ß Easy to install

Technical Data

| Specification | |
|--------------------------|--|
| Module L | |
| Module W | |
| Adjustable angle | |
| Material | |
| Balcony default solution | |
| Packing details | |
| Dimensions | |
| Weight | |
| Package Parameter | |

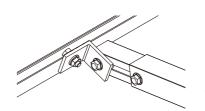
Installation Instruction





Balcony Hook installation





Adjust the angle,lock the bolt

Usage Scenario



Balcony

F-BR102

≤2200mm T=30/35mm

A≤1180mm

0° or 10–30°

Aluminum

Includes hook rubber pad (affixed)

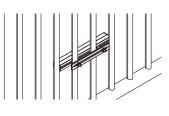
Base rubber pad (affixed)

Rubber mat for guide rail (packaged separately)

Cover rubber pad (packaged separately)

Includes end cover (packaged separately)

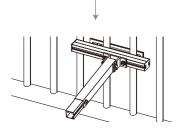
375*160*80mm 6 sets 395*330*270mm /carton GW:2.6kg /set 378 sets/pallet 3780 sets/20GP 8712 sets/40HQ



The hook and railing connection

L foot installation and connection

Rail installation



Installation of telescopic rod